Chess Lessons: Chess Tactics For Beginners


Welcome to the fascinating realm of chess, where strategy and cunning intertwine to create a captivating mental battleground. If you're a beginner eager to embark on this exhilarating journey, this comprehensive guide serves as your ultimate companion, meticulously crafted to equip you with the essential chess tactics that will transform you into a formidable player.

Before delving into tactical maneuvers, let's familiarize ourselves with the chessboard, the stage upon which this cerebral warfare unfolds. Picture an 8x8 grid, adorned with 64 squares alternating in color. Each player commands an army of 16 pieces, meticulously arranged at their respective baselines. These pieces possess unique movement capabilities, bestowing upon them distinct roles in the strategic dance of chess.

- King: The sovereign ruler, the most valuable piece on the board. Its movement is restricted, limited to one square in any direction.
- Queen: The most powerful piece, a versatile and formidable force. It can move any number of squares along a rank, file, or diagonal.
- Rook: A sturdy tower, capable of moving horizontally or vertically along ranks or files.
- Bishop: A diagonal mover, traversing any number of squares along its designated color (light or dark).
- Knight: An enigmatic roamer, performing L-shaped movements, leaping over intervening pieces.

 Pawn: The humble foot soldier, advancing one square forward (or two on its initial move) and capturing diagonally forward.

With the chessboard as your canvas and your pieces as your brushstrokes, it's time to explore the dynamic world of chess tactics. These strategic maneuvers empower you to attack your opponent's pieces, gain control of valuable squares, and ultimately checkmate their king, declaring your triumph.



Chess Lessons: Chess Tactics for Beginners by Brian Byfield

↑ ↑ ↑ ↑ 4.3 out of 5

Language : English

File size : 37581 KB

Text-to-Speech : Enabled

Screen Reader : Supported

Enhanced typesetting : Enabled

Print length : 111 pages

Lending : Enabled



- **Fork**: A powerful move that attacks two or more of your opponent's pieces simultaneously, forcing them into an unfavorable position.
- Pin: A tactic that restricts the movement of an opponent's piece,
 preventing it from protecting another more valuable piece.
- Skewer: Similar to a pin, but with the added threat of attacking the opponent's king.
- Discovery: Unveiling a previously hidden attack by moving one of your pieces, exposing your opponent's vulnerability.

Double Check: A potent tactic that delivers two simultaneous checks to the opponent's king, increasing the pressure and limiting their escape options.

While mastering offensive maneuvers is crucial, don't overlook the importance of defense. Protecting your valuable pieces and anticipating your opponent's intentions are essential for long-term success.


- Blocking: Using your pieces to obstruct your opponent's attack routes and prevent them from capturing your pieces.
- Interposing: Placing your pieces between your opponent's attacking piece and your threatened piece, effectively blocking the attack.
- Evading: Moving your threatened piece to a safe square, removing it from the line of attack.
- Capturing: Eliminating your opponent's attacking piece, neutralizing the threat and potentially gaining material advantage.
- Counterattacking: Responding to your opponent's attack with an immediate and forceful retaliation, shifting the momentum in your favor.

Now that you're equipped with the fundamental chess tactics, it's time to hone your skills through dedicated practice. Engage in regular chess games, analyze your victories and defeats, and seek opportunities to learn from experienced players. The more you play, the more ingrained these tactics become, empowering you to make instinctive decisions during gameplay.

 Study Master Games: Analyze the strategies employed by legendary chess players to gain insights into advanced tactics and positional play.

- Solve Chess Puzzles: Challenge yourself with tactical puzzles to sharpen your pattern recognition and problem-solving abilities.
- Use Chess Software: Utilize chess engines and software to analyze positions, evaluate potential moves, and identify tactical opportunities.

With unwavering dedication and a thirst for knowledge, you can transform yourself from a chess novice to a seasoned strategist. Embrace the challenges of the chessboard, master the tactics outlined in this guide, and embark on a lifelong journey of intellectual conquest. Checkmate your opponents, assert your dominance, and experience the unparalleled joy of chess mastery.



Chess Lessons: Chess Tactics for Beginners by Brian Byfield

★★★★ 4.3 out of 5

Language : English

File size : 37581 KB

Text-to-Speech : Enabled


Screen Reader : Supported

Enhanced typesetting : Enabled

Print length : 111 pages


Lending : Enabled





Unlock Your Creativity with Adobe Photoshop Elements 2024: Your Guide to Classroom Mastery

Embark on a Visual Journey with Adobe Photoshop Elements 2024 Welcome to the realm of digital image editing, where creativity knows no bounds. Adobe Photoshop Elements...



Get Help To Cure Your Insomnia

Insomnia is a common sleep disFree Download that can make it difficult to fall asleep, stay asleep, or both. It can be caused by a variety of factors,...